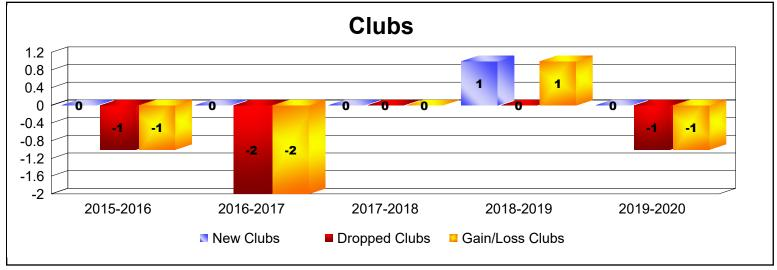
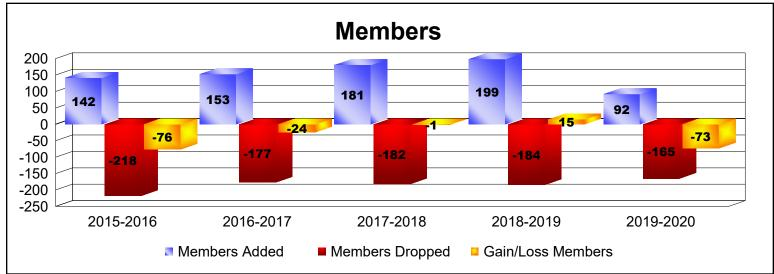
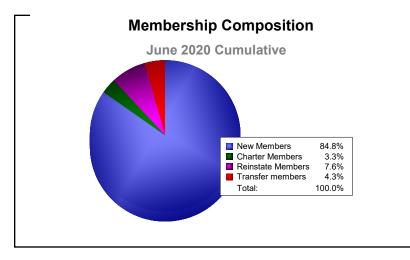
District 19 G

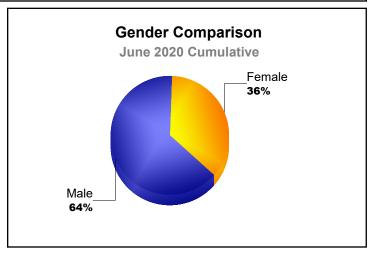
As of June 2020 Cumulative

Year	New Clubs	Dropped Clubs	Gain/ Loss Clubs	New Members	Charter Members	Reinstate Members	Transfer Members	Total Member Added	Total Members Dropped	Gain/ Loss Members
2015-2016	0	-1	-1	114	2	3	23	142	-218	-76
2016-2017	0	-2	-2	115	2	10	26	153	-177	-24
2017-2018	0	0	0	165	1	6	9	181	-182	-1
2018-2019	1	0	1	132	30	33	4	199	-184	15
2019-2020	0	-1	-1	78	3	7	4	92	-165	-73
Average	0	-1	-1	121	8	12	13	153	-185	-32









MBR0065 Page 1 of 1 7/7/2020 3:39:11AM